
Unlock the Potential: Transform Your Garage into a Serene Living Space Without Permits

:

In a world where space is at a premium and affordability is paramount, homeowners are increasingly seeking out innovative ways to expand their living quarters. Converting an unused garage into a comfortable and livable space can be an incredibly cost-effective and rewarding endeavor. While obtaining permits for such a project is often essential, there are instances where it can be done without legal hassles. In this comprehensive guide, we will delve into the intricacies of converting a garage into a living space without requiring permits, empowering you to embark on this transformative journey.

Understanding the Permit Exemption Criteria:

The first step towards a permit-free garage conversion is to ascertain whether your project qualifies for the exemption. Building codes vary from state to state and municipality to municipality, but generally, the following criteria must be met:



How To Convert A Garage Into Living Space When No Permit Is Required

★ ★ ★ ★ ★ 5 out of 5

Language : English

File size : 1277 KB

Text-to-Speech : Enabled

Screen Reader : Supported

Enhanced typesetting: Enabled

Print length : 11 pages

Lending : Enabled

- No Structural Alterations: The conversion must not involve any structural changes to the garage, such as removing load-bearing walls or making significant changes to the roof or foundation.
- Limited Size: The converted space must be below a certain square footage, often between 400 and 600 square feet. It's important to check with your local authorities for specific requirements.
- Attached to Primary Residence: The garage must be attached to the main house and cannot be a separate structure.
- No Commercial Use: The converted space must be solely for residential use and cannot be used for commercial or industrial purposes.

Planning and Design Considerations:

Once you have established that your project is exempt from permits, the next step is to plan and design your dream living space. Here are some crucial factors to consider:

- Purpose and Functionality: Determine the intended purpose of your converted garage. Will it serve as an additional bedroom, a home office, a recreational room, or a multipurpose space?
- Insulation and Climate Control: Garages are typically not insulated, so adding insulation to the walls, ceiling, and floor is essential for thermal comfort and energy efficiency. Proper ventilation and climate

control systems must also be installed to ensure a healthy and comfortable living environment.

- Electrical and Plumbing: Converting a garage into a living space may require additional electrical and plumbing systems. Plan for sufficient lighting, outlets, and any necessary fixtures such as a sink or toilet.
- Fire Safety: Install smoke and carbon monoxide detectors, and ensure that the converted space complies with all local fire safety regulations.
- Natural Light and Ventilation: Incorporate windows or skylights to provide natural light and ventilation. This will create a brighter and more inviting space.

Step-by-Step Conversion Guide:

With a well-defined plan in place, you can embark on the transformative process of converting your garage into a living space. Here's a step-by-step guide to help you navigate the project:

- 1. **Prepare the Garage:** Clear out all contents and materials from the garage. Remove any existing fixtures or equipment that will not be retained.
- 2. **Insulate and Soundproof:** Install insulation in the walls, ceiling, and floor to regulate temperature and minimize noise. Consider using soundproofing materials to further reduce sound transmission.
- 3. **Install Electrical and Plumbing Systems:** Run electrical wires, install outlets, and connect any necessary plumbing fixtures. Ensure that all electrical and plumbing work complies with local building codes.


- 4. **Finish the Walls and Ceiling:** Drywall or panel the walls and ceiling to create a finished surface. Paint or wallpaper the walls as desired.
- Add Flooring: Install flooring that complements the style and functionality of the space. Consider options such as carpet, hardwood, laminate, or tile.
- Install Windows and Doors: If desired, cut openings in the walls for windows or doors to provide natural light and access. Frame and install windows and doors according to manufacturer's instructions.
- 7. **Furnish and Decorate:** Once the structural work is complete, it's time to furnish and decorate the space to create a comfortable and inviting living environment.

Tips for a Successful Permit-Free Garage Conversion:

- Due Diligence: Research local building codes thoroughly to verify that your project qualifies for permit exemption.
- Hire Qualified Professionals: If you lack the necessary skills or experience, consider hiring qualified professionals for electrical, plumbing, and other technical aspects of the conversion.
- Prioritize Safety: Always prioritize safety throughout the conversion process. Follow all manufacturer's instructions and building codes.
- Plan for Future Use: Consider the future potential uses of the converted space and ensure that your design and construction are adaptable to changing needs.
- Maintain and Enjoy: Once the conversion is complete, maintain the space regularly to ensure its longevity and enjoy the benefits of your transformed living environment.

i

Converting a garage into a living space without permits can be a rewarding experience, providing you with additional space and enhancing the value of your home. By carefully planning, following the guidelines outlined in this article, and staying within the parameters of permit exemptions, you can successfully transform your unused garage into a comfortable and livable space. Whether you seek a serene bedroom, a dedicated home office, or a versatile recreational area, this guide will empower you to achieve your goal. Embrace the possibilities and embark on this transformative journey to unlock the potential of your garage space.




How To Convert A Garage Into Living Space When No Permit Is Required

★★★★★ 5 out of 5
Language : English
File size : 1277 KB
Text-to-Speech : Enabled
Screen Reader : Supported
Enhanced typesetting : Enabled


Print length : 11 pages Lending : Enabled





Unlocking the Secrets of History: The Republic of Laws by Leopold von Ranke

Delve into a Historical Masterpiece Embark on an extraordinary journey through the annals of history with Leopold von Ranke's captivating work, The Republic of...



Unlock the Secrets of Voice Perception with the Authoritative Oxford Handbook

The human voice is a captivating and complex phenomenon that has fascinated scientists, musicians, and philosophers for centuries. From the softest whisper to the most...